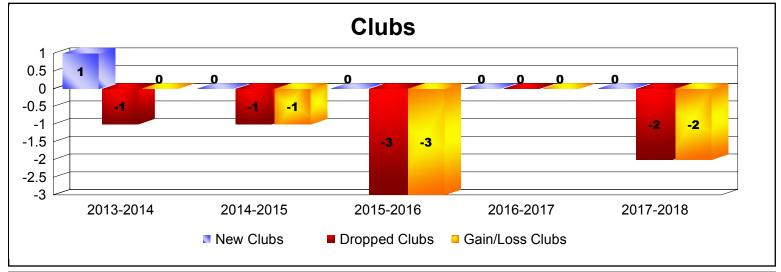
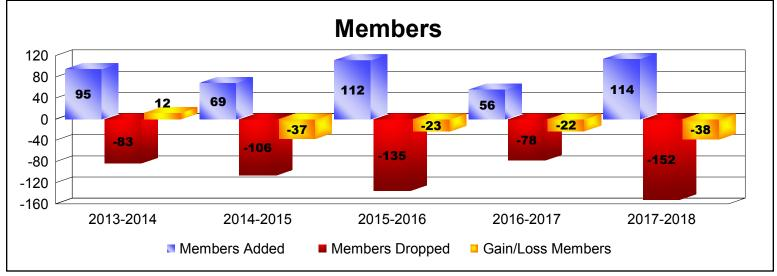
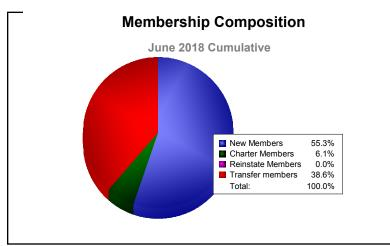
District 104 H

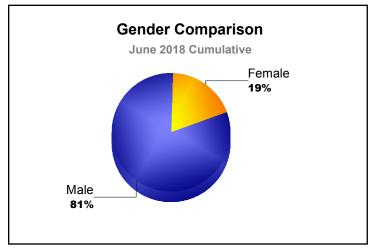
As of June 2018 Cumulative

Year	New Clubs	Dropped Clubs	Gain/ Loss Clubs	New Members	Charter Members	Reinstate Members	Transfer Members	Total Member Added	Total Members Dropped	Gain/ Loss Members
2013-2014	1	-1	0	64	27	2	2	95	-83	12
2014-2015	0	-1	-1	56	0	1	12	69	-106	-37
2015-2016	0	-3	-3	77	16	7	12	112	-135	-23
2016-2017	0	0	0	49	0	5	2	56	-78	-22
2017-2018	0	-2	-2	63	7	0	44	114	-152	-38
Average	0	-1	-1	62	10	3	14	89	-111	-22









MBR0065 Page 1 of 1 8/27/2018 9:27:59AM